# HD PROCESS PUMPS


Heavy Duty Pumps for Tough Applications



Engineered Solutions

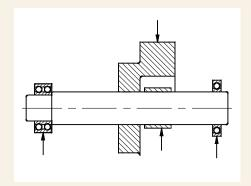
Tuthill offers the HD Series
for the most demanding
applications – slurries,
high viscosity products,
suspended solids, concentrated acids, chemicals,
high temperature liquids,
sludge, resins, sewage
and scum, paints,
polymers, plastics, pharmaceuticals, foods, and shear
sensitive fluids.

This Rotary Positive
Displacement,
Circumferential Piston
pump is Tuthill's
severe-duty problem
solver. Heavy-Duty
Construction provides
longer life in
the toughest
pumping applications.



### A CLASSIC DESIGN WITH LEGENDARY PERFORMANCE

The secret behind the HD's success is external bearing support on both sides of the impellers which enables the pump to handle high pressure, and pressure spikes associated with sudden surges of viscous mass. The load diagrams below show the rigid HD design compared to cantilevered designs with shaft deflections that can result in galling and seizing of the pump.

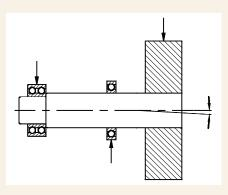


Viscosity: Up to 4,400,000 cts

Temperature: Up to 525°F

Self Priming: Up to 14 feet

HD with bearing support on both sides of impellers



Cantilevered designs and resulting shaft deflection

- External timing gears in separate oil filled reservoir provide safe, non-contact synchronous impeller action.
- Oil lubricated roller bearings provide support for maximum radial loading in models 70A, 120A, 330 and 600.
- Constant diameter shafts (no steps in torque transmission areas) for maximum strength and minimum deflection.
- Housing bushing, positioned under maximum radial load, assuring minimum shaft deflection.
- A selection of sealing solutions is offered including Tuffseall, heavy duty mechanical seals, and packing.
- Impellers provided in single lobe or double lobe design.
- No metal to metal contact in the fluid chamber.
- Housing and gear case are foot mounted to minimize distortion and vibration.
- Heavy duty, grease lubricated, double-row ball bearings for combined radial loading and axial positioning.
- Casings and gear case are precision machined and dowel pin aligned. Procedure results in full interchangeability should field replacement be required.



SINGLE LOBE
IMPELLERS
Single lobe impellers

Single lobe impellers provide maximum strength for highly viscous fluids and slurries, and high discharge pressure as well as minimal shear characteristics on the fluids.



EXTERNAL TIMING GEARS

Use of timing gears eliminates metal to metal contact in the fluid chamber, reduces shear, and allows intermittent run dry without damage to the pump.

# MORE RECENT HD PUMP **SEALING INNOVATIONS**


Tuffseall™ cartridge lip seal technology has been successfully applied to a number of HD pump applications to address the requirements of leak free performance with intermittent run dry conditions. Optional power monitors are offered as run dry protection, and are recommended for use with single mechanical seals where run dry conditions are possible.

### **Sealing Choices:**

- Standard PTFE/graphite packing
- · Food grade packing
- Packing with flush arrangements
- Tuffseall<sup>TM</sup>
- Single or double slurry seals
- Solvent compatible o-rings
- Engineered packing or seal solutions

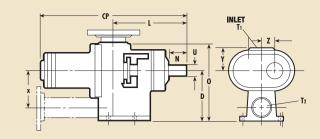


TUFFSEALL™ features a positive drive, and wear resistant silicon carbide sleeve.



TUFFSEALL™ has no springs to clog and no dynamic o-rings.

### MODELS 30A, 2A, 3A, 70A, 120A & 330



	PURI SIZE		PER	WAX. DIFF.	IVIAX. KPIVI																				
	T1 T2		100 REV.	PRESSURE A	PUMPING	CP		D		L		N		0		U		Χ		Υ		Z		WEIGHT	
MODEL	IN. MM	IN. MM	GAL. LTR.	PSI BAR	ELEMENT A	IN.	MM	IN.	MM	IN.	MM	IN.	MM	IN.	MM	IN.	MM	IN.	MM	IN.	MM	IN.	MM	LBS.	KG.
30A	11/2 38	11/2 38	5.5 21	150 10.3	450	183/4	476	5 <sup>3</sup> / <sub>4</sub>	146	105/8	270	21/8	54	87/8	225	1	25	4	102	31/8	79	11/4	32	100	45
70A	3 76	2 51	15.0 57	450 31.0	450	24 <sup>3</sup> / <sub>8</sub>	619	81/2	216	125/8	321	31/2	89	13 <sup>1</sup> / <sub>4</sub>	337	17/8	48	61/4	159	43/4	121	21/2	64	280	127
120A	4 102	3 76	30.0 114	450 31.0	450	243/8	619	81/2	216	12³/ <sub>8</sub>	314	31/2	89	13 <sup>1</sup> / <sub>4</sub>	337	17/8	48	61/4	159	43/4	121	21/2	64	300	136
330	5 127	4 102	70.0 265	500 31.0	450	295/16	745	103/4	273	141/4	362	4	102	16 <sup>7</sup> / <sub>8</sub>	429	21/4	57	77/8	200	61/8	156	33/16	81	550	249

▲ CAUTION: THE FLUID BEING PUMPED MUST ALWAYS BE SPECIFIED. APPLICATIONS ABOVE 200 PSI/13.8 BAR, 350°F/177°C, OR 200 RPM MUST BE REVIEWED BY TUTHILL TO INSURE PROPER PUMP SELECTION.

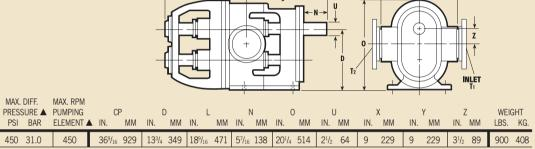
★ SUCTION AND DISCHARGE PORTS CAN BE REVERSED BY CHANGING SHAFT ROTATION

### MODEL 600

PORT SIZE

T2

T1



100 REV. MODEL IN MM MM GAL ITR PSI 6 152 6 152 148.0 560 450 31.0

▲ CAUTION: THE FLUID BEING PUMPED MUST ALWAYS BE SPECIFIED. APPLICATIONS ABOVE 200 PSI/13.8 BAR, 350°F/177°C, OR 200 RPM MUST BE REVIEWED BY TUTHILL TO INSURE PROPER PUMP SELECTION.


### **CUSTOMIZING YOUR HD PUMP**

HD Pumps are very versatile and can be customized to meet the requirements of specific applications.

PFR

### **Optional Features:**

- Heat Jackets
- Relief Valves
- Double Lobe Impellers for reduced pulsations with thin liquids
- Flanges including high pressure flanges
- Special Clearances
- High Temperature Construction
- Abrasive Fluid Special Construction
- Seal Choices



**DOUBLE LOBE IMPELLERS** 



**HEAVY DUTY SLURRY SERVICE MECHANICAL SEAL** 

### INDUSTRIAL DUTY PROCESS PUMPS

Tuthill HD Pumps are used in many diverse markets for challenging applications. Below is a partial list of markets and applications served:

### **General Applications:**

- 1. Chemical Processing Synthetic fibers and films, superphosphoric acid, adhesives
- 2. Pulp and Paper Black liquor soap, paper coatings
- Construction Materials Silicon caulk, wall board taping compound, limestone filled asphalt for roof shingles
- 4. Meat Processing Ground meats, fats, casings, byproducts for rendering, waste products
- Food Processing Chocolate, candy mass and gels, peanut butter, corn syrup, molasses, lecithin, sugar magma
- 6. Oil Exploration and Refining Slop oil, API 674 reciprocating pumps, crude oil
- 7. Plastics Composite Parts Manufacturing Filled plastics molding compounds
- 8. Wastewater Treatment Polymers, dissolved air flotation skimming, scum, sludge

Developing new energy sources from biofuels, coal, and waste products presents special pumping challenges. Some of the applications where HD pumps have been applied include:

- 1. Biodiesel Soybean soap stock
- 2. Ethanol Spent mash
- 3. Coal water and coal oil slurries
- 4. Energy Recovery Waste oil burner feed

# NO METAL-TO-METAL CONTACT IN THE COMPLETELY ISOLATED FLUID CHAMBER









- Top impeller has started suction cycle and is completing the discharge cycle. Lower impeller is transferring liquid from the suction to the discharge side of the pump.
- 2. Top impeller completes suction cycle. Lower impeller starting to discharge.
- 3. Top impeller is transferring liquid from suction to discharge. Lower impeller has started the suction cycle and is finishing the discharge cycle.
- 4. Top impeller starting discharge cycle. Lower impeller finishing suction cycle.

## STANDARD MATERIALS OF CONSTRUCTION

Housing	Ductile Iron 316 Stainless Steel							
Housing Bearing	DU* Carbon							
Faceplate	Ductile Iron 316 Stainless Steel							
Faceplate Bearing	Outboard Ball Bearing							
Impellers	Ductile Iron 316 Stainless Steel							
Shafts	17-4 Stainless Steel							
Gear case	Gray Iron							

<sup>\*</sup>BRONZE IN MODEL 330



# www.tuthillpump.com To find an authorized distributor, visit www.tuthillpump.com/distributors **Tuthill Pump Group** 12500 South Pulaski Road Alsip, Illinois 60803 USA phone: 708-389-2500 / fax: 708-388-0869 email: tuthillpump@tuthill.com

**Tuthill Pump Group** 

**Tuthill Pump Group** 5143 Port Chicago Highway Concord, California 94520 USA phone: 925-676-8000 / fax: 925-676-8151 email: concord@tuthill.com

**Birkdale Close Manners Industrial Estate** Ilkeston, Derbyshire DE7 8YA England phone: 44.115.932.5226 / fax: 44.115.932.2526

email: tuthillpumpuk@tuthill.com

**Tuthill Europe** Parc industriel Wavre Nord Avenue Vésale, 30 - 1300 Wavre - Belgium phone: 32 10 22 83 34 / fax: 32 10 23 82 40 email: tld@tuthill.com

**Tuthill Latin America** 255 Alhambra Circle, Suite 320 Coral Gables, Florida 33134 USA phone: 305-740-3381 / fax: 305-740-9328 email: tuthill.latinamerica@tuthill.com

**Tuthill Australia** 19/21 Milton Park, 128 Canterbury Road Kilsyth, Victoria, 3137, Australia phone: 61 3 9720 6533 / fax: 61 3 9720 6880 email: asiapacific@tuthill.com.au

**Tuthill China** Room 1507, Harbour Ring Plaza No. 18 Xi Zang Zhong Road Shanghai, 200001, P.R. China phone: 86 21 53853369 / fax: 86 21 53853365 email: china@tuthill.com.cn

**Engineered Solutions**