Float Drain Traps

Type 230-AC

Type 350-AC

 Drain Condensate from Gas/Liquid Separators


FEATURES

- No Priming Required
- Stainless Steel Internal Parts
- Internal Parts Removed with Cover
- No Loss of Line Pressure
- Choice of Inlet/Outlet Configurations

OPTIONS

• Heater for Low Temperature Applications

Typical Float Drain Trap Installations



Type 230-AC Installation



Type 90-AC Installation

Eaton Float Drain Traps efficiently handle the liquids in the storage tanks and drip points of separators without pressure loss in the line. These traps are capable of removing up to 2800 pounds of condensate per hour and work with pressure differentials from 5 up to 250 psi.

Type 90-AC and 95-AC Float Drain Traps

Type 90-AC

- Cast iron, cast carbon steel, or cast stainless steel for 0 to 500 psi service
- A positive water seal prevents loss of air or gas
- Straight-through design
- Internal parts, including the valve and seat, are corrosion-resistant, non-magnetic stainless steel
- Working parts are attached to the base for easy removal and inspection
- A side inlet/outlet configuration is available for iron, carbon steel, and stainless steel traps

Type 230-AC Float Drain Traps

 Cast iron for 0 to 125 psi service, ideal where gummy emulsions or cylinder lubricants make other traps inoperative

- Vertical inlet, down-flow discharge design
- Ample float power and a large outward opening discharge valve prevent loss of pressure
- Internal parts are stainless steel, including a nonmagnetic valve and seat
- Working parts are attached to the cover for easy removal without disconnecting the trap from the line.
- No priming is required
- For low temperature applications, a heater is available as an option

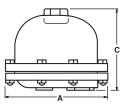
Type 350-AC Float Drain Traps

These ball float traps feature a "Three-Traps-In-One" design. Three valves open and close progressively as condensate volume varies. When the float chamber water level rises, the ball float lies deep in the water until its buoyancy overcomes the opposing line pressure and snaps the valve wide open. When closing, as each valve approaches its seat, the line pressure snaps it tightly in place. These traps have cast iron bodies, and stainless steel, or copper internal parts.



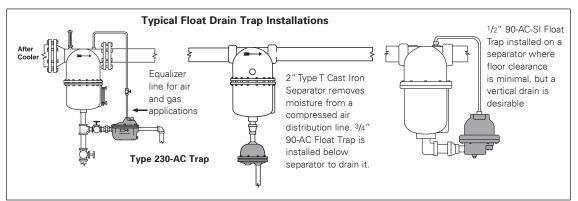
Dimensions: Types 90, 95, 230 and 350 (in/mm)

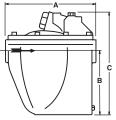
						Weight (lb/kg)				
Model No.	Pipe Size (NPT)	A	В	С	Width	Cast Iron	Čast Steel	Stainless Steel		
90-AC	3/4	6.12 / <mark>155</mark>	-	4.87 / <mark>124</mark>	5.12 / 1 <mark>30</mark>	19 / 8.6	-	-		
90-AC-SI-SO	1/2	6.12 / 155	-	5.75 / 146	5.12 / 130	19 / 8.6	_	-		
95-AC	1	7 / 178	-	6.12 / 155	6.12 / 155	19 / 8.6	19 / 8.6	19 / 8.6		
230-ACN	1	9 / 229	3.63 / 92	7.5 / 190	5.63 / 143	25 / 11.3	_	-		
350-ACN	1, 1-1/4, 1-1/2, 2*	14.38 / <mark>365</mark>	8.5 / <mark>216</mark>	15.38 / <mark>391</mark>	9.25 / 235	81 / <mark>36</mark>	-	_		



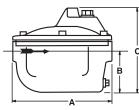
Type 90-AC

^{* 1,} $1-\frac{1}{4}$, and $1-\frac{1}{2}$ are bushed down from 2" size





Type 350-ACN



Type 230-ACN

Capacities: Condensate (lb/hr) at 70 °F - Types 90, 95, 230, and 350

Model	Orifice			D	ifferential l	Pressure (p	si). Specify	on Order						
No.	Diameter	5	10	25	50	75	100	125	150	175	200	250	300	500
	5/32"	292	434	790	1273	1600	_	_	_	_	_	_	_	_
90-AC and	1/8"	178	266	502	785	970	1130	1250	1370	1465	1550	1750	-	_
90-AC-SI-SO	3/32"	97	147	265	427	545	625	697	760	815	870	965	-	_
	5/64"	68	101	198	299	382	435	487	530	570	590	650	-	_
95-AC	5/32"	292	434	790	1273	1623	1850	2075	2250	2400	2575	2840	_	_
	1/8"	178	266	502	785	970	1130	1280	1370	1465	1550	1750	1950	2500
	3/32"	97	147	266	427	545	625	697	760	815	870	965	1060	1350
230-AC	7/32"	396	595	1075	1733	2205	2525	2800	_	_	_	_	_	_

Model No.	Orifice Diameter Under Over		Differential Pressure (psi). Specify on Order									
	100 psi	100 psi	5	10	25	50	75	100	125	150	175	200
350-AC -	1/8"	3/32"	546	808	1464	2337	2985	3435	2085	2280	2445	2160
	9/64"	1/8"	702	1050	1804	2992	3787	4350	3825	4125	4410	4740
	5/32"	9/64"	877	1302	2370	3819	4867	5550	4860	5280	5400	6000
	3/16"	5/32"	1189	1785	3226	5201	6615	7575	6225	6750	7200	7400
	1/4"	7/32"	2145	3255	5771	9291	11,827	13,575	11,625	12,600	13,650	14,400

North America — HQ 70 Wood Avenue, South 2nd Floor Iselin, NJ 08830

Toll Free: (800) 656-3344 (North America only) Voice: (732) 767-4200 Brazil

Voice: +55 (11) 2465-8822

China

Voice: +86-21-5200-0099

Europe/Africa/Middle East

Voice: +49-2486-809-0

Singapore

Voice: +65-6825-1668

©2012 Eaton Corporation. All Rights Reserved. All trademarks and registered trademarks are the property of their respective owners. Litho USA. All information and recommendations appearing in this brochure concerning the use of products described herein are based on tests believed to be reliable. However, it is the user's responsibility to determine the suitability for his own use of such products. Since the actual use by others is beyond our control, no guarantee, expressed or implied, is made by Eaton as to the effects of such use or the results to be obtained. Eaton assumes no liability arising out of the use by others of such products. Nor is the information herein to be construed as absolutely complete, since additional information may be necessary or desirable when particular or exceptional conditions or circumstances exist or because of applicable laws or government regulations.

For more information, e-mail us at filtration@eaton.com, or call 732-767-4200.

Visit us online at <u>eaton.com/filtration</u> for a complete list of Eaton's filtration products.



